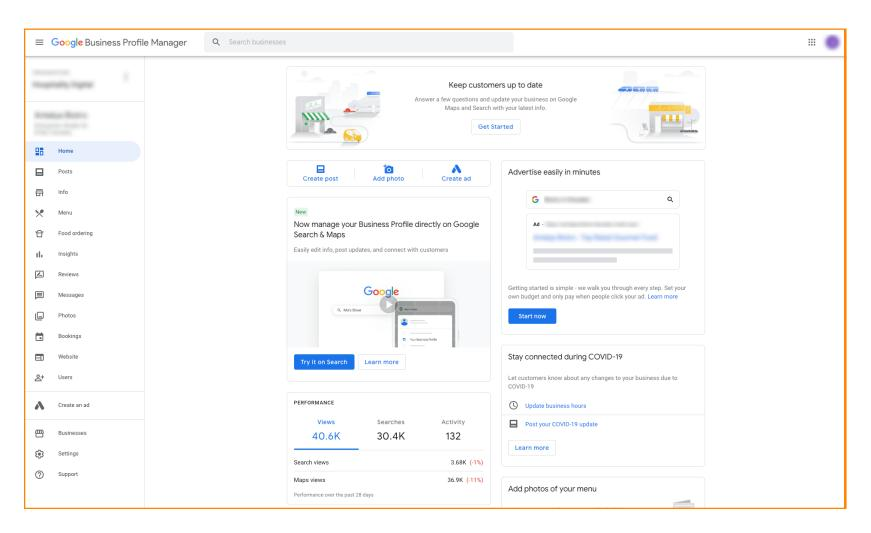


Welcome to DISH Order dashboard. Fist log in to your Business Profile Manager.



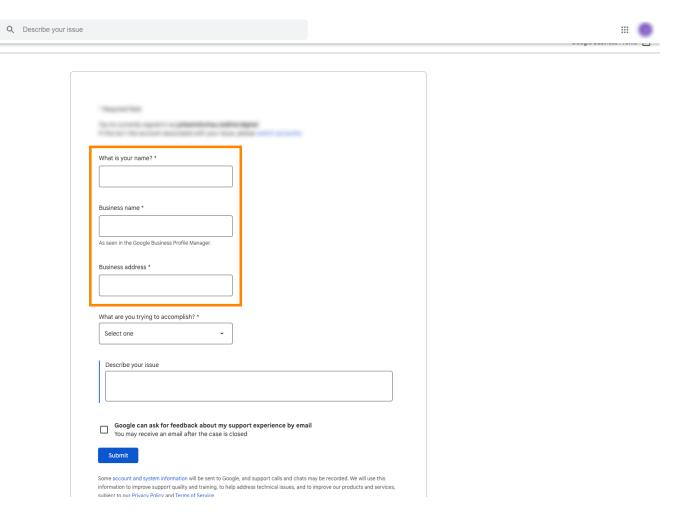


Then visit https://support.google.com/business/contact/business_food and fill out your information, by clicking on each field. Note: The name of your business must match the name that appears in the Google Profile Manager.



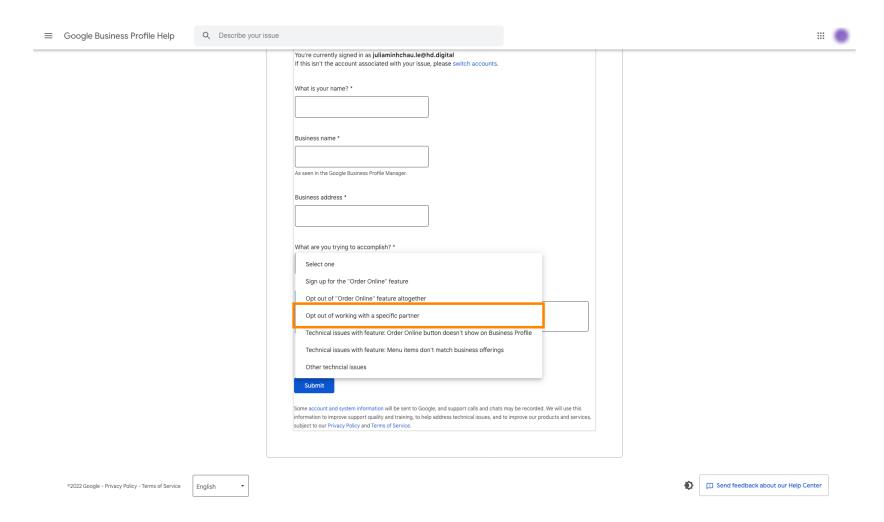
≡ Google Business Profile Help

How to disable other food ordering providers on Google



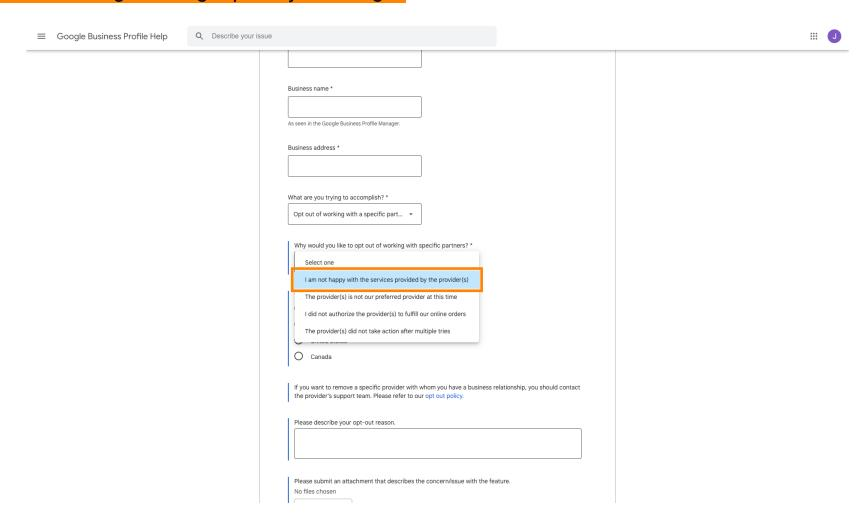


Select Opt out of working with a specific partner.



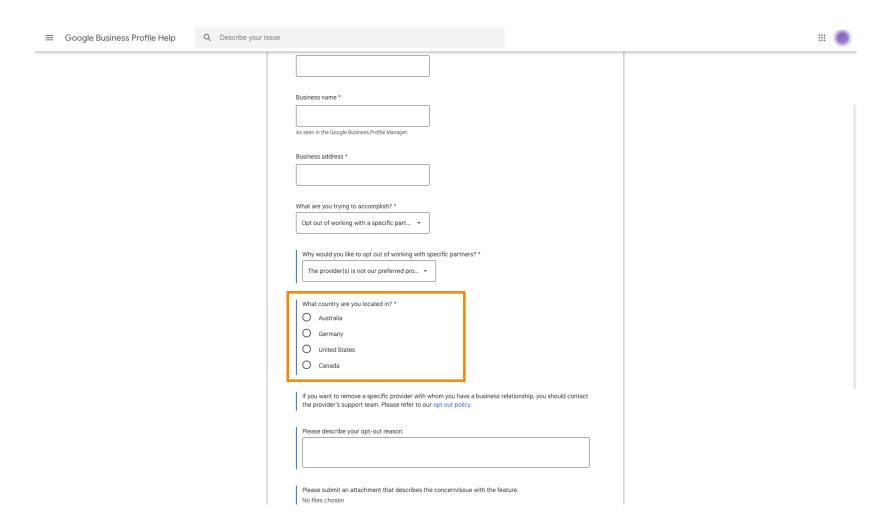


Click on the answer I am not happy with the services provided by the provider. Note: Otherwise the ticket will not get the right priority on Google.





Click the country you are located in.



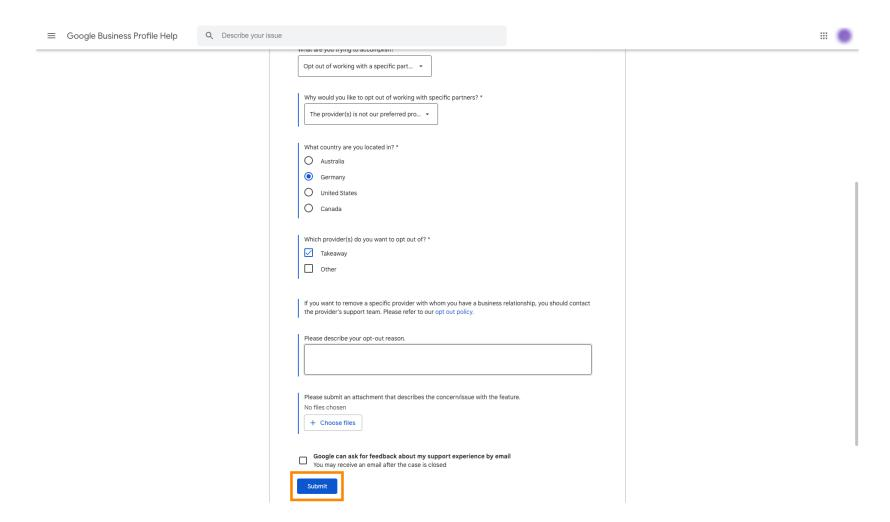


The next step is to select the food ordering provider you want to remove from your restaurant on Google: e.g. Takeaway (Lieferando) or Hospitality Digital (orderdirect)

■ Google Business Profile Help	Q Describe your issu	ue e	
		As seen in the Google Business Profile Manager.	
		Business address *	
		What are you trying to accomplish? * Opt out of working with a specific part •	
		Why would you like to opt out of working with specific partners? * The provider(s) is not our preferred pro The provider(s) is not our preferred pro	
		What country are you located in? * Australia Germany United States Canada	
		Which provider(s) do you want to opt out of? * Takeaway Other	
		If you want to remove a specific provider with whom you have a business relationship, you should contact the provider's support team. Please refer to our opt out policy.	
		Please describe your opt-out reason.	
		Please submit an attachment that describes the concern/issue with the feature	



To complete the process, click on Submit. That's it, you are done.







Scan to go to the interactive player