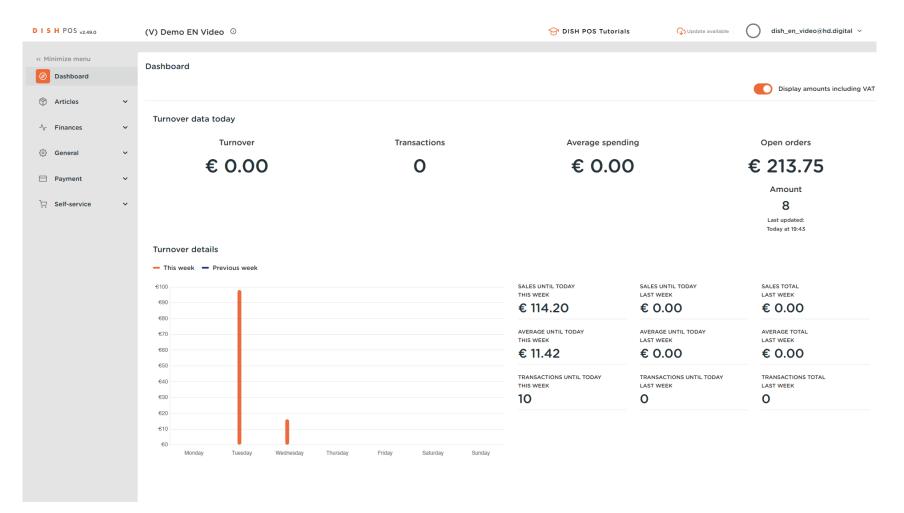


i

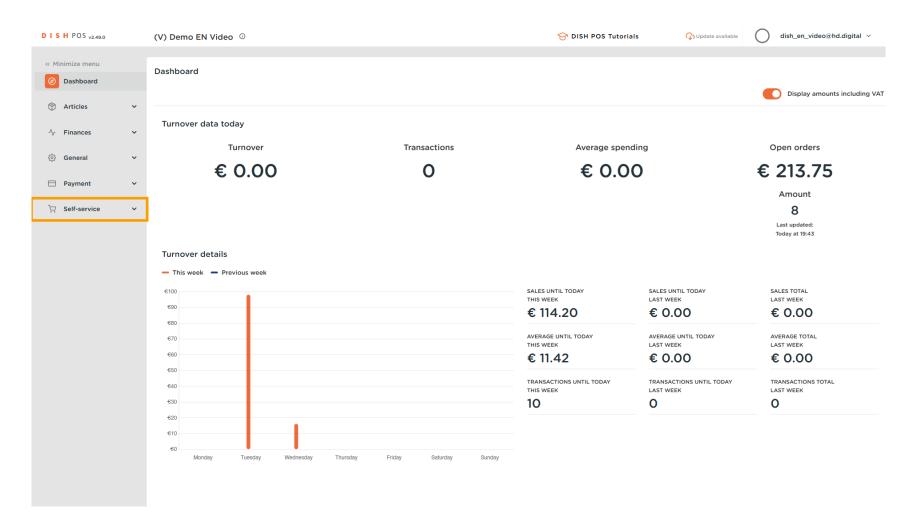
Welcome to the DISH POS dashboard. In this tutorial, we show you how to set up multiple languages for installations



DISH Setting up multiple languages for facilities

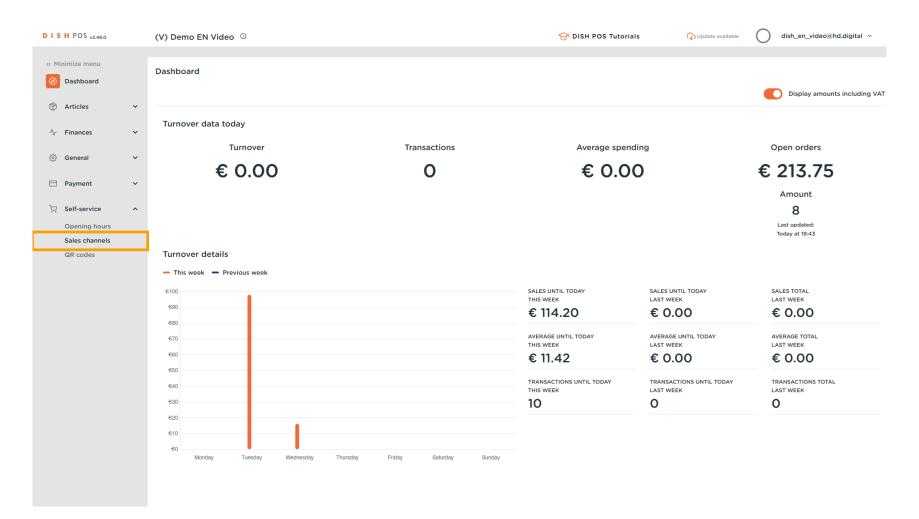
First, click on Self-service.

by METRO





Then go to Sales channels.





• You are now in the overview of your sales channels. To adjust the settings, use the edit icon of the corresponding sales channel.

DISH POS v2.49.0	(V) [emo EN Video 🛈		😚 DISH POS Tutorials	Update available dish_en_video@hd.digital v
« Minimize menu ② Dashboard	Q	s channels (3 sales channels)			:≡ Show 50 \records
*	~	Name 🗘	Store 🗘	Type 🗘	URL
	· /	Grab & Go	HD Video Demo English	Self-scan checkout	
ô General	· 🧷	Kiosk	HD Video Demo English	Kiosk	,
Payment	· 🧷	QR Order	HD Video Demo English	QR	
Self-service Opening hours Sales channels OR codes	~				
				1	

D



Ð

A new window will open, where you can adjust the information of the sales channel. To adjust the name, use the corresponding text field.

DISHPOS _{v2.49.0}	Edit Kiosk	General		close 🛞
« Minimize menu	General	Name [*] Kiosk		
Ø Dashboard	🗹 Content	Store		
Articles	Appearance	Store	HD Video Demo English	
-√ Finances	Opening hours	Facility*	Kiosk	
 General 	·	Fulfillment options		
Payment		Eat-in		
	`	Takeaway	Õ	
Opening hours Sales channels		Language settings		
QR codes		Languages	Default	
		Identification		
		ID	5	
				Save



0

Sales channels are always assigned to a facility. To change the assigned facility, use the corresponding drop-down menu.

DISH POS v2.49.0	Edit Kiosk	General		CLC	DSE 🛞
« Minimize menu	General	Name [®] Kiosk			
Ø Dashboard	Content	Store			
🕅 Articles 🗸 🗸	Appearance	Store	HD Video Demo English		
√ Finances ✓	() Opening hours	Facility*	Kiosk		
💮 General 🗸 🗸		Fulfillment options	 ∧ □ HD Video Demo English ✓ □ Restaurant 		
🗖 Payment 🗸 🗸		Eat-in	Direct Sale		
및 Self-service ^		Takeaway	∧ □ E-Commerce		
Opening hours Sales channels		Language settings	☐ Grab & Go		
QR codes		Languages			
		Default language*	English ×		
		Identification			
		ID	5		
				_	Save
				S	ave



O

To manage the fulfillment options, use the respective sliders. Note: One option will always be activated.

DISH POS v2.49.0	Edit Kiosk	General		close 🛞
« Minimize menu	General	Name [®] Kiosk		
 Dashboard 	Content	Store		
🕅 Articles 💊	Appearance	Store	HD Video Demo English	
√ Finances N	() Opening hours	Facility*	Kiosk V	
ලි General 🔨	·	Fulfillment options		
E Payment		Eat-in		
면 Self-service		Takeaway		
Opening hours Sales channels	_	Language settings		
QR codes	_	Languages	German, English, French, Dutch	
		Default language*	English	
		Identification		
		ID	5	
				Save

• Then select the languages for the sales channel by using the corresponding drop-down menu.

DISHPOS _{v2.49.0}		Edit Kiosk	General		CLOSE 🛞
« Minimize menu		🔞 General	Name [®] Kiosk		
Ø Dashboard		Content	Store		
Articles	~	Appearance	Store	HD Video Demo English	
-\√ Finances	~	Opening hours	Facility*	Kiosk	
ô General	~		Fulfillment options		
Payment	~		Eat-in		
😳 Self-service	^		Takeaway		
Opening hours Sales channels			Language settings		
QR codes			Languages	English, French, Dutch, German 🗸 🗸	
			Default language*	English	
			Identification		
			ID	5	
					Save



O

You can assign multiple languages to the sales channel. Do so by selecting the languages from the menu.

DISH POS v2.49.0	Edit Kiosk	General			CLOSE 🛞
« Minimize menu	General	Name* Kiosk			
② Dashboard	Content	Store			
🕅 Articles 🗸 🗸	Appearance		HD Video Demo English		
-\/ _℃ Finances 🗸 🗸	Opening hours	Store Facility*	HD video Demo English		
෯ General 🗸 🗸		- denity	NU3A .		
🖯 Payment 🗸 🗸		Fulfillment options			
🖵 Self-service 🔷		Eat-in			
Opening hours		Takeaway			
Sales channels QR codes		Language settings			
GR Codes		Languages	German, English, French, Dutch		
		Default language*	German		
		Identification	 ✓ English ✓ French 		
		ID	🗹 Dutch		
			Ukrainian		
				_	
					Save

Afterward, select the default language through the corresponding drop-down menu.

DISHPOS _{v2.49.0}		Edit Kiosk	General		CLOSE 🛞
« Minimize menu		© General	Name [®] Kiosk		
Dashboard		Content	Store		
Articles	~	Appearance	Store	HD Video Demo English	
-\∕r Finances	ř	() Opening hours	Facility*	Kiosk v	
හි General	~		Fulfillment options		
Payment	~				
😳 Self-service	^		Takeaway		
Opening hours Sales channels			Language settings		
QR codes			Languages	English, French, Dutch, German	
			Default language [®]	English	
			Identification		
			ID	5	
					Save

• Then select the default language from the given options.

DISH POS v2.49.0		Edit Kiosk	General	С	lose 🛞
« Minimize menu		(General	Name [®] Kiosk		
Dashboard		Content	Store		
Articles	ř	Appearance	Store	HD Video Demo English	
-\∕ Finances	ř	(Opening hours	Facility*	Kiosk Y	
😚 General	~		Fulfillment options		
Payment	~				
ঢ় Self-service	^		Eat-in Takeaway		
Opening hours Sales channels			Language settings		
QR codes			Languages	English, French, Dutch, German 🗸	
			Default language*	English	
			Identification	English French Dutch German	
					Save

D



• Once you are done with the set up, click on Save to apply the changes.

DISH POS v2.49.0		Edit Kiosk	General			CLOSE 🗙
« Minimize menu		🚱 General	Name* Kiosk			
Dashboard		🗹 Content	Store			
Articles	~	Appearance	Store	HD Video Demo English		
-\∕ Finances	~	Opening hours	Facility*	Kiosk	~	
ô子 General	~		Fulfillment options			
Payment	~		Eat-in			
ঢ় Self-service	^		Takeaway			
Opening hours Sales channels			Language settings			
QR codes			Languages	English, French, Dutch, German	~	
			Default language*	English	~	
			Identification			
			ID	5		
						Save

That's it. You completed the tutorial and now know how to set up multiple languages for facilities.

DISHPOS _{v2.49.0}	(V) Demo EN Video 0		😚 DISH POS Tutorials	Update available
 Minimize menu Dashboard Articles 	Sales channels (3 sales channels) Q Type to search			:≡ Show 50 ∨ records
√ Finances ✓	Name 🗘	Store 🗘	Type 💲	URL
්ට General 🗸	🖉 Grab & Go	HD Video Demo English	Self-scan checkout	mp. Non-seller tempted on tytes of
🖯 Payment 🗸	Kiosk QR Order	HD Video Demo English HD Video Demo English	Kiosk QR	3
Self-service				
Opening hours Sales channels				
QR codes				
			1	

D

i



